


Why Karndean?

- -

At Karndean, we see flooring differently.

We travel the world in our quest to bring you exceptional floors that inspire and delight. From the ancient forests of Europe, to the remote Australian outback and beyond, we seek out expressive and intriguing forms in the natural world to influence our unique floor designs. By combining these original features with cutting edge design, we create simply beautiful floors that you'll love for a lifetime.



From our home

It all began in 1973 when a former flooring installer created a small family business from his family home.

With the belief that luxury vinyl flooring shouldn't just be practical, it needed to be beautiful as well, Karndean was formed. The team set out to travel the world, seeking inspiration from natural materials for what now are the most realistic luxury vinyl flooring products on the market.

The Karndean team worked out of that house for several years with the family's trusty dog, Smokey, the Great Dane who is still present on Karndean's logo today. For the family and Karndean's early employees – many who are still working with us today - these years bring back many fond memories.

Now stretching across the globe, beyond the walls of the original house, the Karndean family and employees continue to move forward with the same passion to deliver beautiful, innovative designs for your home.





Designing your home can be overwhelming. There are many elements that must fit together, from furniture to flooring, to fixtures and everything in between. Where to begin?

We begin a new design with an inspiration, and we are most inspired by nature. What's your design motivation? Is it aesthetic, such as a throw pillow or the perfect paint chip? Or is it lifestyle, a place where you can dance in your pajamas and your babies (both two- and fourlegged) can roll around and play?



No matter what drives you, Karndean was created with your needs in mind. We see flooring differently and by combining our original features with cutting edge design, you can create a simply beautiful floor that you will love for a lifetime.

Our simple method will help you navigate the selection process and design your perfect floor, taking you beyond picking a colour and measuring the room. Let's get started!

> KARNDEAN REAL HOMES Meet Marcos and Lotta and find out their inspiration



Scan this QR Code or visit

How to use this book

From Print to Digital - design your floor, your way

EW21 Reclaimed Chestnut

Mark it up

YOUR DESIGN BLUEPRINT This book is yours to sketch, doodle, draw and plan. Chock-full of content to help inspire your design journey, take full advantage and get creative.

Try our digital tools

GO MOBILE

Use our digital tools to help you choose your floor and visualize it in your space. Meet current Karndean customers and read their testimonials. Discover how Karndean will work for you.

Take it offline

VISIT US

The Karndean design team is ready to work with you. Visit karndean.com and enter your postal code to find your local retailer. Bring this book with you and let's put your dream floor renovation into action.

There is more to this book. Keep an eye out for QR Codes that link to tools, videos and more.







Browse our designs

Start online by filtering the designs you like by colour, size, format and more.

Floorstyle

Upload a picture of your home and get creative. Explore your options by changing your laying pattern, picking your paint colours, and mixing designs.

Bring it to life

Order a sample or visit your local retailer to see the product details and texture.

Floorstyle allows you to design your space, your way

Start from your sofa



Scan this QR Code or visit karndean.com/floorstyle





Your Town, Your Retailer, Your Choice

Share your vision

Visit your retailer for recommendations on design, layout, transitions and more!

Pick your colour

Look at the colour, texture and design to find the Karndean collection that works best for your home.

See it in your home

Bring a sample home to see how the design will look in your space with your lighting, fixtures and colour scheme.



Scan this QR Code or visit karndean.com/findaretailer

Visualize *your* space

Looking for inspiration but unsure where to start?


Try our interactive room viewer, Floorstyle; a revolutionary digital tool that provides not only room inspiration, but a realistic view of just how beautiful Karndean floors can look in your space.

Whether you're looking for wood or stone flooring, simply upload your own photo or choose one of our pre-set room images and immediately begin designing. Once you've decided on your favourite design, you can order samples, save your work, or print and share it with your retailer.

Try it today on your computer, tablet or mobile phone.



Scan this QR Code or visit karndean.com/floorstyle



personalization

Create a floor that's unique to your home by adding a border, feature or design strip. Each range has a wide selection of complementary effects to choose from.

your floor, your way

Choose a laying pattern for your space that accentuates the designs and elements around it. For example, a herringbone laying pattern is a great way to make your space not only feel bigger, but also more elegant.

solid and seamless

No expansion gaps or transitions required - gluedown planks allow you to have a clean and consistent look from the front door to the back.

Why Gluedown?

The beauty of Karndean is that you can take any of our products and, with a little imagination, create your own design within minutes.

texture and authenticity

Our original textured emboss, hand scraped finishes, and wide bevels make our Gluedown products the most authentic replication of natural products

AP07 Storm Oak | DS12 Concrete 3mm



Scan this QR Code or visit **karndean.com**

our products Karndean Collections

This book is dedicated to our Gluedown collections. Check out our other product offerings online or request a brochure.

MARRANTY

family friendly

000000

Karndean floors offer kids a safe and comfortable space to play, and parents <u>a durable</u>, easy-to-clean surface. AT BY

Designed to **perform** Dish it out. Our floors can take it.

VGW93T Hessian Oak | DS06 Chocolate 10mm | DS01 Vanilla 3mm





pet friendly

From muddy paw prints, to household accidents, and anything in-between, Karndean floors are designed with pets in mind. Karndean's surface protection system works as a barrier against scuff marks and stains from our excitable furry friends.

waterproof

The product's impervious vinyl backing helps ensure that no moisture gets through the floor.

STI6 Grey Riven Slate | DSI0 Chalk 3mm



Karndean flooring is quieter underfoot than natural wood and stone products. It will help to absorb sound and reduce the pitter-patter of paws and high heels across the floor.

Designed for **comfort**

Warm, soft and quiet.

KP105 White Painted Pine





warm underfoot

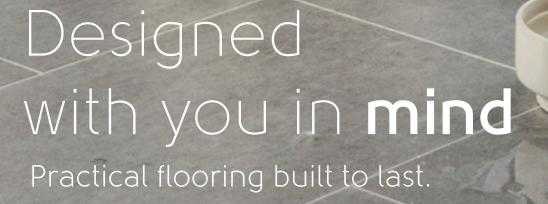
Our products are warmer and softer underfoot than natural wood and stone flooring. For extra warmth, Karndean is easily used with underfloor heating systems.

CER13 Eisen | DS15 Clay 3mm



durable

All Karndean products carry a lifetime residential warranty. They won't splinter or crack, which means they will carry on performing no matter what life has to throw at them. With many accidents caused by trips and slips, Karndean also helps to avoid trip points and slippery surfaces with commercial grade slip ratings.



CER20 Cambric

NEWARRANTY





environmentally friendly

Karndean is fully certified to Global GreenTag[™] and our adhesives are free from harmful emissions. Ensuring the lowest impact on the environment, this certification means that all our products have been assessed and certified to comply with standards for low-emitting volatile organic compounds and indoor environmental air quality.




low maintenance


Designed for a long, low-maintenance life. Our floors have no grime or dirt traps, unlike many of the materials it faithfully replicates.

KP94 Pale Limed Oak | KP105 White Painted Pine

Creating **your** perfect floor

It's not just the floor you choose but the direction you lay it that makes a lasting impression.





Choose your room

Kitchen

Design your space CHOOSE YOUR CUSTOMIZATION





Design Strip



Border

Choose your look WOOD OR STONE



Wood





Stone

Pick your colour CHOOSE YOUR DESIGN



Mid



SKU / Product Name

SM-KP99 Lime Washed Oak

Collection Title

Knight Tile

Notes

Modern Kitchen with herringbone laying pattern and plank border.

Meet Katy

Katy began her Designflooring journey on karndean.com but you can start right here with this book. Find out how she completed the buying process from planning to installation day.

RL21 Glacier Oak | DS12 Concrete 3mm | DS10 Chalk 3mm

Use Katy's process to inspire *your* own



Plan your design

Katy created a moodboard on karndean.com and bookmarked a variety of products and designs for reference.



Request samples

Her samples arrived within two weeks (so will yours!) and then she chose her favourite swatch.



Imagine your space

Katy uploaded a photo of her space to karndean.com/floorstyle to see how RL21 Glacier Oak would look, and was inspired to design with multiple laying patterns.



Visit your local retailer

Katy booked a design consultation at her local retailer to see the colour in a larger format using Karndean displays. She received feedback from her retailer on how her chosen design can work in her home, and together they created a personalized look for her space.



Katy's process

Katy wanted a unique look for her space. Find out how she accomplished this using Karndean.

Katy's Checklist Choose your room Bedroom, Living Room Design your space CHOOSE YOUR CUSTOMIZATION Pattern Design Strip Border

Search 1

Katy chose to do a straight lay in a large plank for her living room, and chose a small plank parquet bok for her bedroom. This created continuity through her home, while the change in laying pattern indicated you were in a different room.

For added personalization, Katy chose to add design strips. She framed her living room with a custom tramline border she won't find in her neighbour's home.

Choose your look WOOD OR STONE





Katy was looking to add warmth to her home and felt wood was the best way to do this. She wanted a light toned floor to achieve a scandi style look.

Pick your colour

CHOOSE YOUR DESIGN



Dark

Katy wanted a floor with variation to create interest and be the perfect base for her decor. She classifies her style as clean and inviting and thought Glacier Oak was the perfect fit.

SKU / Product Name

SM-RL21 Glacier Oak

DS10 3mm DS12 3mm

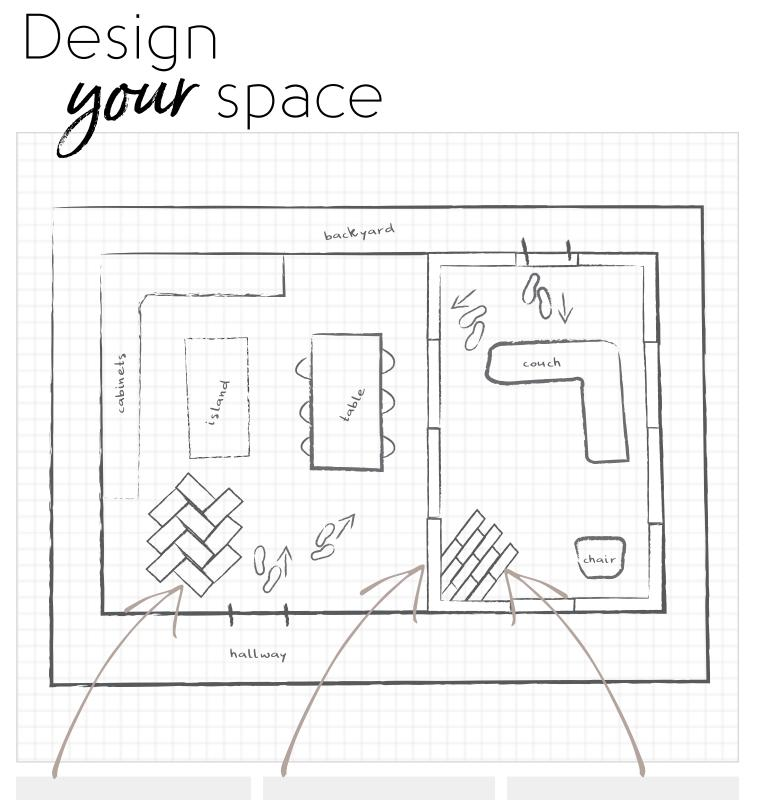
Collection Title

Art Select

SM-RL21 Glacier Oak



RL21 Glacier Oak | DS12 Concrete 3mm | DS10 Chalk 3mm



HERRINGBONE STONE

For this space we chose to lay the floor in a herringbone pattern. As you can see, the tiles are pointing both into the kitchen and towards the living room. This helps to draw guests into the room in both potential directions of travel.

BORDER

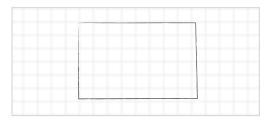
Knowing that we are not updating the adjoining rooms or hallways, and wanting to create separation from the kitchen to the living area, we added a border to frame the room. A plank border helps to zone each area and frame the newly renovated room.

PLANKS ON A 45°

We chose to the lay the planks on a 45 degree angle as we knew people would be travelling into the living room, both from the kitchen and the back door. No matter your entry point, you are still being drawn into the room.

Karndean Process

What's the shape of your space?



Where are the entry points?

1 .	
1-1	

How do you enter the room?

		300	
		"G	
	7		
3	/		

Are you updating rooms around it?

Basterard	
500	
Q1	
Hallway	

Is there any furniture that you're keeping in the renovation?

Backyard 1 1	
stands	
	and the second se
Hallway	

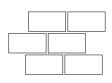
Laying Patterns

Remember to ask yourself questions like: is it an open area? How will the flooring transition from one room to another? Should I use wood, stone or a combination? To pattern, or not to pattern?



Stacked

Herringbone



Brick Lay



Striped 2-Colour



Diagonal

WOOD PLANKS



Herringbone



Broken Chevron



Diagonal with Border



Straight Lay



Diagonal



NOW IT'S YOUR TURN. JOT DOWN ANY INSPIRATION.

Your Checklist

Choose your room

Design your space CHOOSE YOUR CUSTOMIZATION

|--|





Choose your look

WOOD OR STONE





Pick your colour

CHOOSE YOUR DESIGN



Light



Mid

Dark

SKU / Product Name

Collection Title

Notes

Get social with us

We want to know about your design journey and help you along the way



f O Ø @karndean_canada







EW11 Weathered Hickory

EW12 Vintage Hickory

EW13 **Classic Hickory**

BEHIND THE DESIGN Hickory

As a slow-growing wood, natural hickory takes at least 40 years to mature and can live up to 300 years. Our hickory designs expose a beauty only visible with age, developed from boards recovered from a midwest lumber yard. These logs were milled using a wide circular saw blade, which inspired the emboss we created to give the planks a genuine, subtle, cross-sawn appearance and texture.








EW12 Vintage Hickory

EW13 Classic Hickory | DS06 Chocolate 10mm



Create a feature 'rug' look by pairing two plank sizes together, seen here with small plank herringbone in the centre of the room, framed with a full plank border.



Choose your room

Living Room

Design your space CHOOSE YOUR CUSTOMIZATION

Design Strip

Border

Choose your look WOOD OR STONE

Wood

Stone

Pick your colour CHOOSE YOUR DESIGN



SKU / Product Name

AP01 Blond Oak DS05 Russet 3mm DS03 Honey 3mm Collection Title

Art Select

Notes

Herringbone laying pattern in the centre of the room bordered with design strips and full planks to create a rug look.

GET INSPIRED WITH

Art Select

Full of charm and character, visuals within the Art Select wood collection allow you to bring the beauty of real wood to life in your home. Designed with handcarved embosses and distinct beveled edges, each plank is crafted to enhance the unique grains, knots and textures of the woods that inspired them; some of which are no longer available, or are extremely costly in their natural format.



personalization

Mix planks and multiple design strips to create your own custom border.

Art Select in your home



LM06 Canberra Slate

Canberra Slate encapsulates our original inspiration stone in its darkest form, with a black, grey and silver mix of varying colour density. Cool-toned floors best complement contemporary and modern styles. This dark stone is sure to bring depth and character to your space.



Savannah Oak SM-RL23 18" x 3"



Blond Oak AP01 9″ x 3″



Reclaimed Chestnut EW21 56″ x 9″



Summer Oak RLO2 48″ x 7″



Autumn Oak RL03 48″ x 7″



Satina Cherry RL07 48″ x 7″



Savannah Oak RL23 56" x 9"



Spring Oak RL01 48" x 7"



Dawn Oak HC01 36″ x 6″



Melbourne LM05 18" x 24"



Hickory Paprika EW01 36″ x 6″



Spanish Cherry RL05 48" x 7"



Jersey LM01 36" x 36"



Caldera LM08 18" x 24"



Caldera LM28 6" x 36"



Hickory Nutmeg EW03 36" x 6"



Hickory Peppercorn EW02 36" x 6"



Sundown Oak HC04 36" x 6"



Washburn LM07

LM02

EW12





Guernsey

36" x 36"

6" x 36"

36" x 36"



LM27

Alderney

Washburn

LM03

Storm Oak RL12

48" x 7"



Vintage Hickory

Classic Hickory EW13

Dusk Oak

Winter Oak

RL04

HC03



36" x 6"

48" x 7"

56″ x 9″





1

Herm LM20

36" x 36"





Midnight Oak HC06



Fiore LM16

16″ x 16″



Gallatin LM09 18" x 24"



Storm Oak AP07 9″ x 3″



Oakeley LM21

18" x 24"



Canberra LM06





LIGHT

Glacier Oak SM-RL21 18″ x 3″



Glacier Oak RL21 56″ x 9″



Gallatin LM29

6" x 36"



Corris LM22

18" x 24"



Otono LM15

16" x 16"

Find your nearest recommended retailer Use our online search feature to find your nearest

retailer. Simply enter your postal code to see who is in your area.

www.karndean.com/findaretailer



MID





RP100 Coastal Driftwood

RP101 Beach Driftwood

BEHIND THE DESIGN Driftwood

This design mimics the gentle, sea-worn features of reclaimed driftwood. Inspired by driftwood found on Fraser Island in Australia, the aged wood was roughly sanded and cross sawn, giving the final product the rustic look the designers were going for. Saltwater combined with high winds drains the natural tannins and nutrients from the wood before it ends up on shore. We have been able to capture this unique character of the driftwood in our Coastal Driftwood and Beach Driftwood planks.





texture and authenticity

Choosing a product with a bevelled edge makes for a natural look of stone without adding any grout.



Choose your room

Kitchen, Dining Area

Design your space CHOOSE YOUR CUSTOMIZATION Pattern Design Strip Border

Choose your look WOOD OR STONE

□ Wood ☑ Stone

Pick your colour CHOOSE YOUR DESIGN



SKU / Product Name

CER14 Carbon

Accent Border Collection Title

Da Vinci

Notes

Brick lay pattern to match the industrial style. Accent border used to frame the room.

GET INSPIRED WITH

Da Vinci

Traditional with a modern twist, the Da Vinci range features narrow planks and classic stone looks with a distinct bevelled edge. It draws much of its inspiration from reclaimed materials and the age processes applied to achieve a rustic finish.





Choose a Karndean border to frame your space. For a more subtle look pick a border in the same colour as the tile.









Canadian Maple RP61 36" x 3"



Harvest Oak RP103 36″ x 3″

Lorenzo Warm Oak

36″ x 3″

36" x 3"

RP91

RP105



Kenyan Tigerwood RP73 36″ x 3″



Blended Oak RP95 36" x 3"



CC08 16″ x 16″



Iron Ore CER12 12" x 18"



Australian Walnut RP41 36" x 3"



36" x 3"

36" x 3"

Limed Linen Oak RP98



Spirito Limestone LST04

16″ x 16″



Santi Limestone LST05





12″ x 18″

Stay up to date on the latest flooring and design trends. Browse through design tips and tricks to help get you started on your next home project. karndean.com/ourblog

Beach Driftwood RP101 36" x 3"





Sable CER16

Natural Oak

RP102







Check out our blog





Scorched Oak RP94



36" x 3"

Da Vinci in **your** home



Cambric CER20

12" x 18"




Drift CER17

12" x 18"



Limed Cotton Oak RP99 36" x 3"



Carbon CER14

12″ x 18″



Limed Silk Oak RP96 36" x 3"



Coastal Driftwood RP100 36″ x 3″



Sindon CER21

12" x 18"

DARK

MID

LIGHT





VGW99T Reclaimed Redwood

0

Aged Redwood

BEHIND THE DESIGN Redwood

The original inspiration for these two Van Gogh planks was a reclaimed railroad tie. The tie was made of American Redwood, the tallest living trees on earth, which are found in California along the Pacific Ocean. Known for their impressive resistance to decay – hence their use as railroad ties and trestles – many of the old ties have been repurposed and reused as steps, house beams and furniture.



VGW99T Reclaimed Redwood

Van Gogh







your floor, your way

Straight lay floors can elongate a space. Add design strips between each plank to create a ship's decking effect.

		O ET IN
Your Checklist		Vai
Choose your room		The woods wi
Kitchen, Dining Area		collection we the past 20 ye
	10	tastes and tre enduring Nor
Design your space CHOOSE YOUR CUSTOMIZATION		With its textu
Pattern	1	of natural wo collection wit
Design Strip		
Border		
Choose your look		
WOOD OR STONE		
Wood	-	
└ Stone		
Pick your colour	- /	
CHOOSE YOUR DESIGN	-/	
Light Mid Dark	1-	
SKU / Product Name	1 -	
VGW71T Reclaimed Maple		
DS06 3mm	- 1	
Collection Title		9
<u>Van Gogh</u> Notes	1. F. 1.	
Open plan living room		
and kitchen with straight		
lay grouted plank floor.		
	1. College	
	The state of the second	

GET INSPIRED WITH

n Gogh

ithin the pioneering Van Gogh ere first introduced in 2001 and over ears have evolved to meet market ends while continuing to showcase orth American style and performance. ired emboss and incredible replication bods, Van Gogh continues to be a go-to thin the luxury vinyl sector.



personalization

Transform your straight lay floor by adding design strips; choose any colour you want for your design





with oak grain detailing, this floor compliments vintage and contemporary interiors alike.

Natural Prime Oak 48" x 7" VGW115T



Honey Oak VGW94T 48" x 7"



48" x 7"

48" x 7"

48" x 7"

French Oak

VGW85T

Jatoba 48" x 7" VGW42T



VGW76T

Lancewood VGW44T 48" x 7"



Hessian Oak VGW93T 48" x 7"



48″ x 7″

Merbau VGW41T



Smoked Oak

VGW70T

Ohana Koa VGW143T 48" x 7"



48″ x 7″

48" x 7"

Reclaimed Maple VGW71T

Rimu

VGW49T



Silver Farmhouse Oak VGW137T 48″ x 7″



Blond Farmhouse Oak VGW136T 48" x 7"



Wellington Oak VGW53T 48" x 7"



VGW100T

48" x 7"



VGW86T



Be *your* own designer with Floorstyle








48" x 7"







Classic Oak







Van Gogh in *your* home



Light Country Oak VGW139T 48" x 7"



Frosted Birch VGW83T 48" x 7"



Smoked School Cedar VGW138T 48" x 7"



Tawny Oak VGW91T







Country Oak VGW81T 48" x 7"



Weathered Ash 48" x 7" VGW43T



Reclaimed Redwood VGW99T 48" x 7"



Ebony VGW89T

48" x 7"



LIGHT

MID





Opus in your home



WP326 **Natural Walnut** WP328 Washed Walnut

WP329 Bleached Grey Walnut

BEHIND THE DESIGN Walnut

Walnut is a sought after look, but impractical for most project demands because of the cost and durability. Our designers hand selected nature-grade American Black Walnut boards in 6" formats to create these looks. The beautiful warm tones are showcased in the natural design for a deep and rich looking floor. Additional colourways were explored to fit with interior design colour forecasts.



Scan this QR Code or visit **karndean.com/opus**



WP330 **Tenebra Walnut**



WP326 Natural Walnut | DS03 Honey 10mm



your floor, your way

Think big with parquet flooring by using full planks to create a modern parquet look.



Choose your room

Living Room

Design your space CHOOSE YOUR CUSTOMIZATION

Pattern
Design Strip

Border

Choose your look WOOD OR STONE

Wood

Stone

Pick your colour CHOOSE YOUR DESIGN

Light Mid Dark

SKU / Product Name

WP329 Bleached Grey Walnut

DS06 10mm

Collection Title

Opus

Notes

Open plan living room with full plank parquet flooring.

GET INSPIRED WITH

Opus

For a fresh and modern feel in some of our largest plank sizes, look to the Opus collection. With designs that feature wood and stone looks that are rarely found in flooring products, the Opus collection can create a space that is unlike any other.



personalization

Frame your room with a plank border and design strip to create additional interest, and tie in other elements in the room.





Palleo WP312







Lapis SP711 18" x 36"

Golden Teak

36" x 4"

36″ x 6″

WP513

Arrado

WP325



Bleached Grey Walnut WP329 36" x 6"



Canitia WP322 36" x 6"



Ignea WP313

36" x 6"





Natural Walnut 36" x 6" WP326

Rubra WP316 36" x 6"



Robigo SP715

Terra

SP212


Grano

Urbus

WP311



18" x 36"



SP718





Tenebra Walnut WP330 36" x 6"



SP220

18" x 24"

36" x 6"

18" x 24"



Clarus SP714

18" x 36"



Magna WP413 48" x 9"



36″ x 6″

Opus in **your** home



Textum WP331





Weathered Elm WP511 36" x 4"



Washed Walnut WP328 36″ x 6″



Ferra SP215



18" x 24"



Casablanca SP219 18" x 24"



Fumo SP216

18" x 24"



Fumo SM-SP216

18" x 3"



Carbo WP318





Be *your* own designer with Floorstyle



Scan this QR Code or visit karndean.com/floorstyle

LIGHT

MID

DARK





ST16 **Grey Riven Slate** ST17 Honed Oyster Slate

BEHIND THE DESIGN

Slate

Sourced from quarries located in the heart of England's famous Lake District, these designs were created from formed volcanic rock dating back 300 million years. Only once a year, dynamite is used to extract slabs, which are then manually removed from the quarries. Two designs were created: one, a ground and polished design with an even finish; the other, exposing the natural split in the layers of the slate.









your floor, your way

When designing in a small space choosing to lay your planks on a 45° angle can make your room look larger.

-



Choose your room

Kitchen

Design your space CHOOSE YOUR CUSTOMIZATION

Pattern
Design Strip
Border

Choose your look WOOD OR STONE

Wood Stone

Pick your colour CHOOSE YOUR DESIGN



SKU / Product Name

KP138 Grey Limed Oak

DS16 3mm

Collection Title



Notes

Open plan kitchen framed with plank and design strip border. Planks laid on a 45° angle.

GET INSPIRED WITH

Knight Tile

Our Knight Tile collection offers our widest range of planks and tiles at our most affordable prices, ensuring there's something for everyone. Each design reflects natural materials from classic to contemporary. Choose from a variety of design strips and borders to personalize your space.



personalization

Framing your room adds both visual interest and opportunity for customization. Choose any design strip colour that matches your decor.





Honey Maple KP90 36" x 4"



Sycamore KP32 36" x 4"

Warm Oak

Aran Oak

KP67

36" x 4"

36" x 4"

KP39



Soapstone

Walnut KP36 36" x 4"



Pale Limed Oak SM-KP94 18" x 3"



Pale Limed Oak KP94 36″ x 6″



Copper 12" x 12" T84



Mid Limed Oak KP96 36" x 6"



Honed Oyster Slate ST17 12" x 18"

Elm

KP37





Carrara T90

12" x 12"



Portland Stone ST13 12″ x 18″



36" x 4"

Lime Washed Oak 18" x 3"




Lime Washed Oak KP99

36″ x 6″





12" x 12"





KP97

36" x 6"

36" x 6"



Midnight Black T74









Aged Oak KP98




Classic Limed Oak

















Knight Tile in your home



White Painted Pine KP105 36″ x 6″



Grey Limed Oak SM-KP138 18" x 3"



Urban Spotted Gum KP141 36" x 6"



Grey Scandi Pine KP131 36" x 6"



Grey Limed Oak KP138 36" x 6"



Grey Riven Slate ST16 12" x 18"



Cumbrian Stone ST14 12" x 18"

Photography at your fingertips

See a design you like? Send us an email and we will send you photos of your favourite designs. info@karndeancanada.ca

DARK

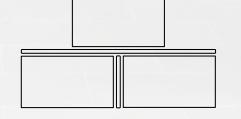
LIGHT

MID

How to use design strips

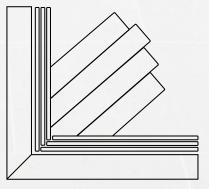
GROUT YOUR TILES

Design strips don't stain or crack, making them the most low-maintenance grout on the market. Choose any design strip colour for your grout to match your tile or plank.



BUILD YOUR OWN BORDERS

Layer design strips to create your own customized border. Combine different design strip colours to tie in other elements of your home to your flooring, like your countertop or furniture.



Design Strips Create a space that is unique to your home by adding our design strips

CER17 Drift

Inspired by the classic structure and timeless appeal of limestone, Drift reproduces the grain and fossilisation of the natural stone in a far darker palette. The wide bevels of Da Vinci emphasise the rectangular shape of these tiles as the light falls across them. Design strips can be added to introduce a more traditional tile look, as seen here.



Choosing design components

DESIGN BORDERS

1.dil

We offer a wide selection of border designs in a variety of colours. These designs often feature two colours, one the same as the main floor you've chosen which acts as the background of the design, and another contrasting colour which is used in the main pattern.

Some products have multiple corresponding borders available, so use the colourful range key and product code listings on the following pages to discover all of your options.

Don't worry if you can't find a pre-designed border to match your chosen floor; we also offer a custom design service if you would like a design in a colour not shown.

Design Borders



CER16 Sable with Davyne Border

Inspired by the classic structure and timeless appeal of natural limestone, Sable provides a deeper brown tone than many traditional limestone products. Swirling patterns mix with plainer elements to create an intriguing tile that acts as a neutral yet interesting base for your interior. Add our Davyne border to frame the floor around the perimeter of your room and add grout strips between tiles for that authentic stone look. add grout stone look

Create a space that is unique to your home by adding our design borders

Accent Use with CER14 Made up of CER14

Block Use with RP41 Made up of RP41 | DS01

Dark Mackintosh Use with ST13 | ST14 Made up of ST13 | ST14 | DS10

Dark Mosaic Use with ST12 | ST13 | ST14 Made up of ST12 | ST13 | ST14 | DS10

Davyne Use with CER15 Made up of CER15 | AF06

Davyne Use with CER15 | CER16 Made up of CER15 | CER16 | AF06

Diamond Use with 790 Made up of T90 | T74

Diamond Use with LM16 Made up of LM15 | LM16

Kousa Use with CER20 Made up of CER20 | CER21

Kousa Framed Use with CER20 Made up of CER20 | CER21

Light Mackintosh Use with ST13 | ST14 Made up of ST13 | ST14 | DS10

Light Mosaic Use with ST11 | ST12 | ST13 Made up of ST11 | ST12 | ST13 | ST14 | DS10

Mackintosh Use with LST04 | LST05 Made up of LST04 | LST05 | DS10

Mosaic Use with LST03 | LST04 | LST05 Made up of LST03 | LST04 | LST05 | DS10

Quadrant Use with CER13 Made up of CER13

Weave Use with 📕 RP61 Made up of RP02 | RP11 | RP61

Windsor Use with 📕 ST16 Made up of ST16 | DS12

Zigzag Use with LM22 Made up of CC06 | LM16 | LM22

Design features

DESIGN FEATURES

We offer six pre-designed features that can be combined with the majority of our floors to add a statement centerpiece to any room.

*

CUSTOM DESIGN FEATURES

If you're looking for something a little bit different, you can design your own unique feature. Take a sketch of your idea to your nearest retailer for help creating a truly custom floor for your home.





Cartwheel with borde






Galaxy









Looking for a custom design?

CER20 Cambric with Kousa Border

Inspired both by woven strands of fabric and the effect of poured concrete, Cambric is one of three Da Vinci tiles that combine the subtlety of design with soft colour hues to create a perfect backdrop to any interior. The cool grey tones of Cambric imitate a modern, poured concrete look without the coldness. Add our new Kousa border for a modern twist to frame the floor around the perimeter of your room.

Pick your favourite

Choose your favourite from one of our standard feature designs. Or draw your own and send into our team.

Pick your colour

We recommend you make the background colour of your chosen feature the same as your floor, then choose remaining colours to coordinate with the finishes in your room.

Decide on size

You can select the size of your feature to fit perfectly into any shape of room. Our features come in a standard 3 foot size, but can be scaled up or down to suit. Talk to your local retailer who can advise you on getting the right size for your space.

> LM06 Canberra with Nexus Feature LM06 LM08 SPIII with DS10 3mm design strip

Formats Explained

KARNDEAN GLUEDOWN

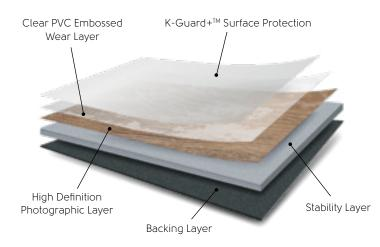
Our Gluedown floors not only look authentic but allow for the most customization. From the distinctive texture of handscraped hickory to the intricate patterns of guarried stone, each floor mimics its natural counterpart. Gluedown floors can be installed in multiple laying patterns and be paired with design features that allow for personalisation, so your unique style can shine through. This brochure is dedicated to our Gluedown offering, if you are in need of a solution floor check out our additional product lines outlined below.

KARNDEAN RIGID CORE

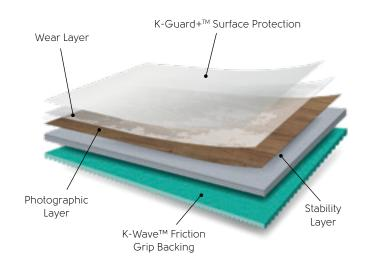
Rigid core is a type of floating floor that clicks and locks into place; no adhesive necessary. Rigid Core can be installed over most existing hard floors, meaning less upheaval in your home during installation. An ideal alternative to laminate and engineered hardwood floors, rigid core offers the same realistic look, but with the durability and waterproof gualities of luxury vinyl. Learn more in our Rigid Core Brochure.

KARNDEAN LOOSELAY

Featuring our K-Wave[™] friction grip backing that holds the product in place, Karndean LooseLay creates a strong bond to the subfloor using a combination of weight and friction, with minimal adhesive required. Perfect for temporary and permanent use, Karndean LooseLay is ideal if you are interested in changing out the floor frequently, or a permanent floor that reduces noise transfer to rooms below. In addition, it's quick and easy to install and can be laid over most existing hard floors. Learn more in our LooseLay Brochure.







Next Steps

Find your nearest retailer

Shop local and get expert advice at our Karndean retailers. Simply enter your postal code on Karndean.com to find your local Karndean retailer. karndean.com/findaretailer

Order samples

Designed to help you pick which product is right for you. Order free 4" x 4" samples online right to your home. karndean.com/samples

Request photography

Saw a swatch of a colour you like? Want to see what it looks like in a home? Simply email us the colours you like and we will send you photos of your favourite designs. info@karndeancanada.ca

Try our design tools

Become a designer yourself with our interactive digital tool Floorstyle. Upload a photo of your space then sort through designs, compare looks and play with laying patterns. karndean.com/floorstyle

Connect with us

We are constantly updating with new designs and innovations, so stay up to date by following us online. Share and connect with us through social media, so we can see your Karndean renovations.



@karndean_canada

Colour & Pattern Reproduction

Karndean Designflooring owns all their designs and are protected by copyright.













I think I found my home

Karndean Designflooring Canada 3250 Harvester Road, Unit 3 Burlington, ON L7N 3W9 Phone: 1-866-819-6825 Fax: 905-336-2180 Email: info@karndeancanada.ca

*Calls may be recorded for training and quality purposes.

Front cover: Natural Prime Oak VGW115T with DS05 5mm design strip | Back cover: Fumo SM-SP216 with DS12 3mm design strip



www.karndean.com



)2/23 | KD7161CAN