



Leading home delivery food service, My Food Bag has unveiled their new nerve centre in Parnell, Auckland, designed by Yellow 6 Design and Platform Consulting Ltd. The freshly designed headquarters of My Food Bag in Parnell, Auckland features a consolidated office and kitchen space with a concept inspired by My Food Bag's seasonal menus.

From working kitchens and showroom spaces to office breakouts, the stylish interior facilitates the unique and functional requirements of the My Food Bag staff whilst providing an inspired workspace that reflects part of a season for each area –from spring to winter.

When it came to the 'summer' area which includes the work hub for the customer support teams and the photography kitchen showroom, Karndean luxury vinyl flooring was selected for its renowned durability, waterproof properties and realistic timber look finishes.

Sector: Office space
Client: My Food Bag
Contractor: Prescott Floors

**Location:** Parnell, Auckland NZ

**Area:** 1000 m2

**Product used:** Opus Niveus WP411











**Above**Opus Niveus WP411

"From previous experience, I know that Karndean's timber look planks are great in high-traffic areas, especially in an office with high foot traffic," commented Yellow 6 Design interior designer, Saila Wang.

"It not only looks great it's easy to clean up any food spillages, but it's also more cost-effective than real timber - so it's great for commercial projects."

The two levels blend exposed ceilings, concrete floors, and floor-to-ceiling windows, and the use of Karndean timber luxury vinyl tile helps to keep it warm and homely for this modern office environment.

"We needed to keep the pallet light and fresh in the 'summer' area," adds Saila.

"We chose Niveus from the Opus collection as it has a great colour tone and looks amazing in herringbone."

"Everyone is very pleased with the overall look and the staff now have an amazing summer-inspired café."





# New Christchurch building for Corbel Construction features...

Corbel Construction offices in Christchurch designed by Beca features perforated aluminium facade that references an

1070- ----

### **Formats**

We offer three types of product formats: Loose lay, rigid core and gluedown.

#### Loose lay




Karndean LooseLay features our K-Wave® friction grip backing which helps hold the product to the subfloor without adhesive, making it quick and easy to install. Ideal for underfloor access panels and temporary roomsets, each plank can be lifted individually where required.

#### LooseLay Originals

1050 x 250mm plank, 500 x 610mm tile

#### LooseLay Longboard

1500 x 250mm plank



#### Rigid core



Our rigid core ranges are ideal for installations where acoustics, uneven subfloors or preservation of existing hard floors need to be considered. A click-locking mechanism allows for quick installation and the preattached backing eliminates the need for a separate underlayment.

#### Korlok

1420 x 225mm plank, 457 x 600mm tile

#### Van Gogh

1220 x 180mm plank

#### **Knight Tile**


1220 x 180mm plank, 305 x 457mm tile











#### Gluedown



Our gluedown ranges offer our widest choice of colours and formats. Features such as textured emboss or our premium handscraped finish, wide bevels or flat edges make each range unique to Karndean Designflooring.

#### **Art Select**

228 x 76mm, 915 x 152mm, 1219 x 178mm plank

#### Van Gogh

1219 x 178mm plank

#### <u>Opus</u>

915 x 152mm, 1219 x 228mm plank, 457 x 610mm tile

#### Knight Tile


1219 x 178mm plank, 305 x 305mm, 305 x 457mm tile














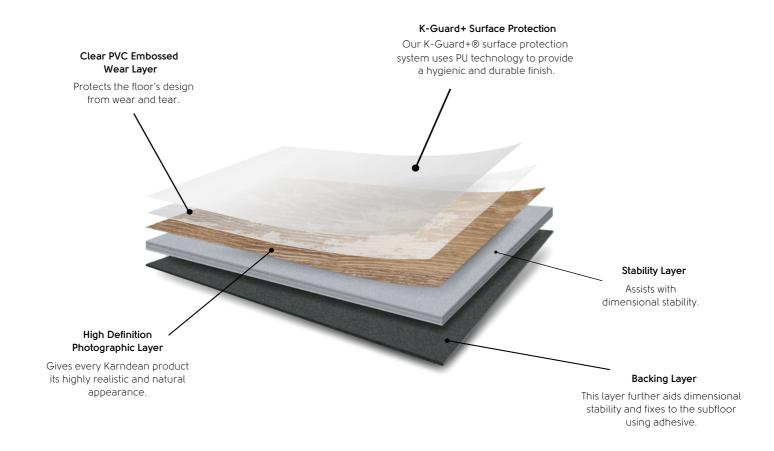
## Alternative designs


Create the same look for your commercial project. We have a variety of products to match, within our ranges.



# Why choose a gluedown floor?

With our gluedown format you have complete control over the look of your floor, from the laying pattern to the incorporation of our design strips and borders.







## The benefits of Karndean Gluedown





#### Individually replaceable

Gluedown Planks and tiles can be individually replaced should the need arise.



#### No expansion gap required

Unlike rigid core, gluedown floors do not require an expansion gap.



#### Design capabilities

Choose your preferred laying pattern and customise your gluedown floor with our design strips and borders.



#### Individual, glued down planks and tiles

Our gluedown planks and tiles are individually glued down using a hard set adhesive.

# With all the added benefits of Karndean luxury vinyl flooring...

















Realistic designs

Durable

Low maintenance

Comfort

Environmentally friendly

Hygienic

Warranty\*





# Technical datasheets & Installation guidelines

Please follow the below QR code links to our technical datasheets and installation guidelines for our ranges.

#### **Our Ranges**



















Technical datasheets

<u>Installation Guidelines</u>

### **bimster**E



BIMstore files

## Product specified:



Opus



		Standard	Result
	Size		Plank 1219.2 x 228.6mm
, ×	Thickness		2.5 mm
©	Wear layer		0.5 mm
	Guarantee	Commercial Residential	15 years wear* Lifetime wear*
	Slip resistance	AS/NZ4586	R10

<sup>\*</sup> Subject to terms. View our guarantee

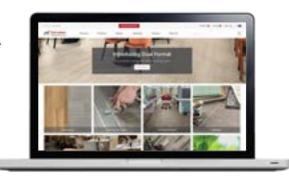
## Visit us online at karndean.com where you can...

#### Find website support

The website offers a wealth of inspiration, case studies and design ideas, detailed technical information and a look inside our head office and warehouse. When you are designing floors this is your point of reference for information, samples and practical support.

Website tools include:

Product Selector Digital Specification Library Technical data Sector application Installation guidelines Order samples Brochures BIM files



#### Order samples

If you need some extra help selecting the best colour for your project, why not order some cutting samples? These are small swatch samples designed to help you pick which product is right for you.

www.karndean.com/commercialsamples



Samples



#### Check out our Digital Specification Library

We have developed a great tool which allows you to pick a room or upload a photo of your space and see what different floors will look like. It's really easy to use and will allow you to create your perfect Designflooring combination.

www.karndean.com/digitalspecificationlibrary



#### Sign up for our e-newsletter

We'd love to keep in touch with you. To receive our latest Karndean updates including design, technical data and BIM files, sign up online today at www.karndean.com

## Keep up-to-date with us

Follow us on our social media channels.



Karndean Designflooring ANZ



karndean\_anz



karndean\_anz




Karndean\_anz



KarndeanDesignFloors







#### Imagery and Design Reproduction

Photography and print cannot always produce a perfect representation of our products. This includes colour, pattern variation and installation elements used. For this reason we strongly recommend obtaining a product sample and where possible viewing a larger sample in-store. We also recommend visiting our website for information on installation, after care and product selection: www.karndean.com/advice. We love developing new ideas and improving on our existing designs which means that sometimes products are withdrawn at short notice. We hate to disappoint and will work with you to find an alternative design. Please contact Customer Service for more information.

#### Contact us

Phone: AUS - 1800 331 170\* / NZ - 0800 442 101\* Email: customerservice@karndean.com.au customerservice@karndean.co.nz

#### Web: www.karndean.com

Address: 835 Stud Road Knoxfield, Victoria 3180, Australia

\*Calls may be recorded for training and quality purposes.









