

Karndean LooseLay Longboard

Port Melbourne Yacht Club Hospitality case study

The Port Melbourne Yacht Club, an iconic coastal haven since 1889, recently underwent a stunning transformation with the introduction of Karndean Champagne Oak Looselay flooring. This historic venue, just moments from the vibrant CBD, showcases breathtaking beach views through its floor-to-ceiling windows and a waterside deck, offering patrons a serene setting for sunset cocktails with a gentle beach breeze.

Karndean Loose lay Champagne Oak design enhances the ambience, infusing the space with a modern and bright atmosphere. The pale blonde wood inspiration reveals cross-sawn elements on planks, creating a distressed appearance with unique grain details.

Featuring an open-plan interior adorned with modern furnishings and a contemporary colour palette, the venue caters to diverse celebrations against the backdrop of the tranquil ocean. The LooseLay format gives you flexibility in the laying pattern of your floor, allowing you to add a touch of flair to the interior design of a space. Port Melbourne Yacht Club opted for a herringbone pattern, giving the large function room a more dynamic appearance.

Karndean LooseLay Longboard, equipped with K-Wave friction grip backing, ensures secure installation over existing hard floors, simplifying the process.

The Longboard collection, boasting 20 unique wood designs, including native Australian species, contributes to the venue's aesthetic appeal and functionality. With durability, versatility, and sustainable features, Karndean Champagne Oak Looselay flooring enriches a space that has welcomed patrons for over a century. As the sun sets over the Port Melbourne foreshore, the combination of breathtaking views and timeless elegance creates an unforgettable experience for all visitors.

Sector:HospitalityClient:Port Melbourne Yacht ClubInstaller:JD FlooringArea:350m2Product used:LooseLay Longboard Champagne Oak LLP310













Source Credit (incl photography): https://www.instagram.com/portmelbyachtclubag/

Formats

We offer three types of product formats: Loose lay, rigid core and gluedown.

Loose lay



Karndean LooseLay features our K-Wave® friction grip backing which helps hold the product to the subfloor without adhesive, making it quick and easy to install. Ideal for underfloor access panels and temporary roomsets, each plank can be lifted individually where required.

LooseLay Originals

1050 x 250mm plank, 500 x 610mm tile LooseLay Longboard 1500 x 250mm plank



Our rigid core ranges are ideal for installations where acoustics, uneven subfloors or preservation of existing hard floors need to be considered. A click-locking mechanism allows for guick installation and the preattached backing eliminates the need for a separate underlayment.

Korlok

1420 x 225mm plank, 457 x 600mm tile Van Gogh 1220 x 180mm plank

Knight Tile


1220 x 180mm plank, 305 x 457mm tile




Our gluedown ranges offer our widest choice of colours and formats. Features such as textured emboss or our premium handscraped finish, wide bevels or flat edges make each range unique to Karndean Designflooring.

Art Select


228 x 76mm, 915 x 152mm, 1219 x 178mm plank Van Gogh 1219 x 178mm plank Opus 915 x 152mm, 1219 x 228mm plank, 457 x 610mm tile **Knight Tile** 1219 x 178mm plank, 305 x 305mm, 305 x 457mm tile











Alternative designs

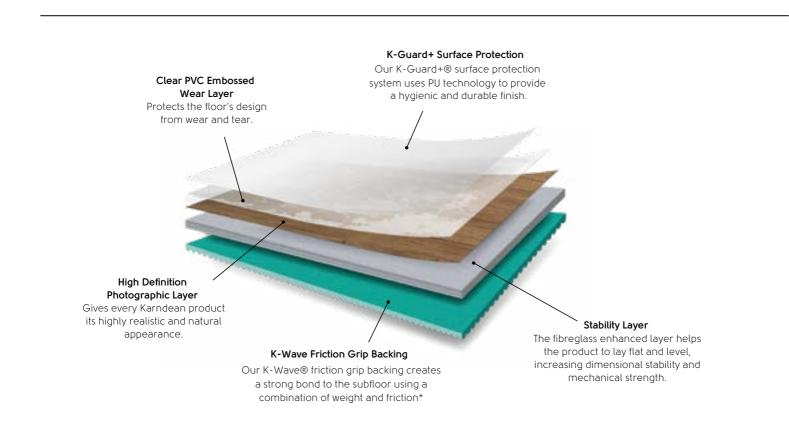
Create the same look for your commercial project. We have a variety of products to match, within our ranges.



Why choose a loose lay floor?

Loose lay is a format of luxury vinyl flooring featuring our K-Wave® friction grip backing that holds the product in place. No clicking. No locking.

Boasting the realistic designs and grain details customers expect from Karndean, loose lay is available in large-scale wood look planks and stone look tiles and can help you create a look that works in almost any space. What's more, it's easy to install and can be laid over most existing hard floors with the use of tacky or hard-set adhesive. Oh, and it's 100% recyclable!



*Tacky or hard set adhesive may be required for most applications, please refer to installation instructions.





The benefits of Karndean Loose lay



Individually replaceable

Should you need to replace a piece, simply lift the damaged plank or tile and replace with a new one.



Acoustic gualities

Our loose lay ranges are perfect for projects where you want to reduce noise levels in the room below, such as playrooms, bedrooms and garage/loft conversions without the need for underlay.



Quick and easy to install

All you need is a sound, smooth, dry and dust free subfloor. Our loose lay ranges can be fitted over most existing hard floors*.



K-Wave friction grip backing

Our K-Wave® friction grip backing creates a strong bond to the subfloor using a combination of weight and friction.

With all the added benefits of Karndean luxury vinyl flooring...



Realistic designs



Durable



Low maintenance Comfort

.....







Environmentally Hygienic friendly

Warranty*



*Lifetime 35 years residential and up to 20 years commercial



Technical datasheets, Installation guidelines & BIMstore files

Please follow the below QR code links to our technical datasheets, installation guidelines & BIMstore files.

Our Ranges



Technical datasheets

Installation Guidelines





BIMstore files

Product specified:

Karndean LooseLay Longboard

LooseLay Longboard



	Standard	Result
Size		1500 x 225 mm
Thickness		4.5 mm
Wear layer		0.5 mm
Guarantee	Commercial Residential	15 years wear* Lifetime wear*
Slip resistance	AS/NZ4586	R10
* Subject to terms. View our guarantee		See Technical Data Sheet via the QR

code above for full specification

Visit us online at karndean.com where you can...

Find website support

The website offers a wealth of inspiration, case studies and design ideas, detailed technical information and a look inside our head office and warehouse. When you are designing floors this is your point of reference for information, samples and practical support.

Website tools include:

Product Selector Digital Specification Library Technical data Sector application Installation guidelines Order samples Brochures BIM files



Order samples

If you need some extra help selecting the best colour for your project, why not order some cutting samples? These are small swatch samples designed to help you pick which product is right for you.

www.karndean.com/commercialsamples

Check out our Digital Specification Library

We have developed a great tool which allows you to pick a room or upload a photo of your space and see what different floors will look like. It's really easy to use and will allow you to create your perfect Designflooring combination.

www.karndean.com/digitalspecificationlibrary

Sign up for our e-newsletter

We'd love to keep in touch with you. To receive our latest Karndean updates including design, technical data and BIM files, sign up online today at www.karndean.com

Keep up-to-date with us

Follow us on our social media channels.

Karndean Designflooring ANZ

karndean_anz






) Karndean_anz









Imagery and Design Reproduction

Photography and print cannot always produce a perfect representation of our products. This includes colour, pattern variation and installation elements used. For this reason we strongly recommend obtaining a product sample and where possible viewing a larger sample in-store. We also recommend visiting our website for information on installation, after care and product selection: www.karndean.com/advice. We love developing new ideas and improving on our existing designs which means that sometimes products are withdrawn at short notice. We hate to disappoint and will work with you to find an alternative design. Please contact Customer Service for more information.

Contact us

Phone: AUS - 1800 331 170* / NZ - 0800 442 101* Email: customerservice@karndean.com.au

customerservice@karndean.co.nz Web: www.karndean.com Address: 835 Stud Road Knoxfield, Victoria 3180, Australia

*Calls may be recorded for training and quality purposes.



in f @ 9 • h

11/23